

## **Flow Instrumentation**

## **Signal Conditioning Amplifiers**

## DESCRIPTION

Cox signal conditioning amplifiers (SCAs) accept low level pickup signals and produce a stable, amplified pulse output. These SCAs are designed for magnetic or radio frequency (RF) pickups and are provided in multiple product configurations:

- MS type (mounts to existing pickup)
- Module only, with wire terminals
- Integral assembly
- Remote assembly

## APPLICATION

Cox SCAs were primarily designed to maintain signal integrity when greater transmission distance is required from the flow meter pickup. Additionally, they can provide an added layer of protection from signal distortion in environments with higher levels of ambient electrical noise from various flow processes, such as, but not limited to:

- Motors/Pumps
- Fluorescent Lighting
- Wireless Devices



## **OPERATING PRINCIPLE**

Flow meter frequency output is fed into the signal conditioning amplifier, which in turn produces a stable, amplified pulse output. Unscaled, amplified pulse data is then fed into a pulse counting indicator or a data acquisition system. The receiving device must scale the amplified, square wave signal into an applicable unit of measurement.

## CONSTRUCTION

#### **Radio Frequency (RF/Carrier)**

Part Number	Description and Materials	Mount
SCA-243	RF SCA; MS Type   303 SST Tube; Solid Epoxy Encapsulation	Integral
SCA-245	RF SCA; Assembly Includes an Aluminum Encl., RF Pickup and SCA-249	Integral
SCA-249	RF SCA; Module Only   PVC; Solid Epoxy Encapsulation	—
SCA-922	RF SCA; Assembly   Includes NEMA 4 Polycarbonate Encl., Internal Power Supply and SCA-249	Remote
SCA-255	RF SCA; Assembly Includes an Aluminum Encl. and a two, or three-wire RF Module	Integral

#### Magnetic (Mag)

Part Number	Description	Mount
SCA-242	MAG SCA; MS Type   303 SST Tube; Solid Epoxy Encapsulation	Integral
SCA-244	MAG SCA; Assembly Includes an Aluminum Encl., MAG Pickup and SCA-248	Integral
SCA-248	MAG SCA; Module Only   PVC; Solid Epoxy Encapsulation	_
SCA-923	MAG SCA; Assembly Includes NEMA 4 Polycarbonate Encl., Internal Power Supply and SCA-248	Remote



CXX-DS-00896-EN-02 (February 2018)

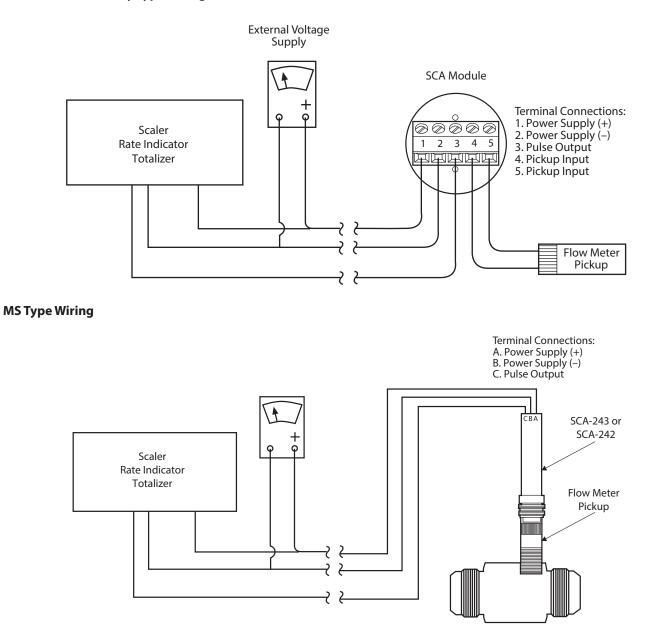
# **Product Data Sheet**

## INSTALLATION

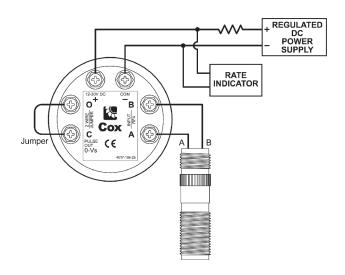
Cox magnetic and carrier pickup signal conditioning amplifiers can either mount directly onto the flow meter pickup or in a remote location and are routed into pulse counting electronics. Use the wiring diagrams below for reference.

**NOTE:** Remote indicator is required for rate, total and scaling.

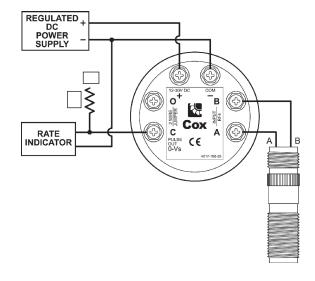
#### Module and Assembly Type Wiring



#### 2-Wire Module Wiring (SCA-255 Only)



#### 3-Wire Module Wiring (SCA-255 Only)



#### SPECIFICATIONS

CE Compliance EN 55011, EN50022-2

#### Radio Frequency SCA-243 (MS Type) , SCA-249 (Module) and SCA-255 (Integral Assembly)

Pulse Rise and Fall Time	0.04 μS
Temperature Range	–40 … 220° F (–40 … 105° C)
Input Voltage	11.530V DC
Input Current Standard	16 mA
Frequency Input Range	15000 Hz
Output (Standard)	010V Pulse
Output Protection	Reverse Polarity Protected
Explosion Proof Rated Enclosure (SCA-245)	Class I: Groups C and D Class II: Groups E, F and G Class III

#### Magnetic SCA-242 (MS Type) and SCA-248 (Module)

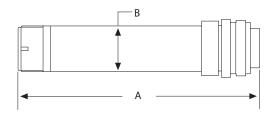
Pulse Rise and Fall Time	0.04 μS
Temperature Range	-40220° F (-40105° C)
Input Voltage	830V DC
Input Current Standard	≤ 12 mA
Frequency Input Range	310,000 Hz
Input Sensitivity	5 mV P-P
Output (Standard)	010V Pulse
Output Protection	Reverse Polarity Protected
Explosion Proof Rated Housing (SCA-244 Only)	Class I: Groups C and D Class II: Groups E, F and G Class III

## SCA-922 (RF) and SCA-923 (Magnetic) Remote Assemblies

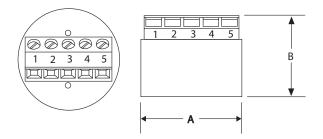
Pulse Rise and Fall Time	0.04 μS		
Temperature Range	-40220° F (-40105° C)		
Input Voltage	115/230V AC @ 50/60 Hz 11.530V DC		
Input Current Standard	DC Powered RF	≤16 mA	
Input Current Standard	DC Powered MAG	≤ 12 mA	
Francisco en la muit	SCA-922 (RF)	15000 Hz	
Frequency Input	SCA-923 (Mag)	310,000 Hz	
Input Sensitivity	5 mV P-P (Magnetic Only)		
Output (Standard)	010V Pulse		
Output Protection	Reverse Polarity Protected		
NEMA 4, 12 and 13 Rated Housing UL 508 Type 1 CSA Type 1			

## DIMENSIONS

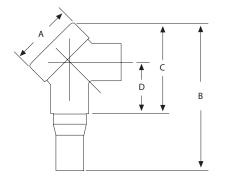
#### SCA-242 and SCA-243 MS Type



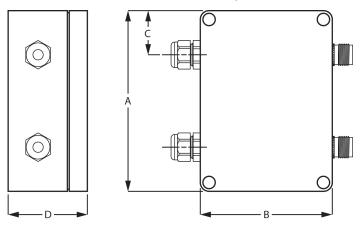
## SCA-249 and SCA-248 Module



#### SCA-245 and SCA-244 Integral Assembly



#### SCA-922 and SCA-923 Remote Assembly



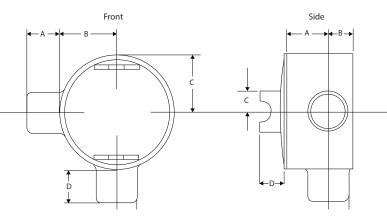
A	В
in. (mm)	in. (mm)
3.75 (95.25)	0.63 (16.00)

		<b>A</b> in. (mm)	<b>B</b> in. (mm)	
	Magnetic	1.33 (33.78)	0.83 (21.08)	
	Radio Frequency	1.25 (31.75)	1.13 (28.70)	

<b>A</b>	<b>B</b>	<b>C</b>	<b>D</b>
in. (mm)	in. (mm)	in. (mm)	in. (mm)
1.88	4.00	2.88	1.63
(47.75)	(101.60)	(73.15)	(41.40)

Α	В	C	D
in. (mm)	in. (mm)	in. (mm)	in. (mm)
5.12 (130.05)	3.75 (95.25)	1.25 (31.75)	2.35 (59.69)

## SCA-255 Integral Assembly



Front View

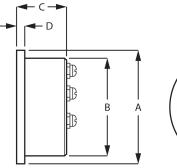
<b>A</b>	<b>B</b>	<b>C</b>	<b>D</b>	<b>E</b>
in. (mm)				
1.00	1.75	1.75	1.00	0.63
(25.40)	(44.45)	(44.5)	(25.40)	(16.00)

Side View

ſ	A	B	C	D	E
	in. (mm)				
	1.25	0.75	0.63	0.75	0.63
	(31.75)	(19.05)	(16.00)	(19.05)	(16.00)

<b>A</b>	<b>B</b>	<b>C</b>	<b>D</b>
in. (mm)	in. (mm)	in. (mm)	in. (mm)
2.50	2.15	1.10	0.18
(63.50)	(54.61)	(27.94)	(4.57)

Module Only for SCA-255





## PART NUMBER CONSTRUCTION

	SCA -
MODEL / TYPE	
Radio Frequency (RF/Carrier)	
MS Type   RF, Mounts Directly to Existing Pickup	243
Integral Assembly   AL Encl., RF Pickup and SCA-249 <sup>1</sup>	245
Module Only	249
Remote Assembly   NEMA 4 Encl., 115V AC and SCA-24	9 922
Integral Assembly   AL Encl., Two/Three Wire RF Modul	e 255
Magnetic (MAG)	
MS Type   MAG, Mounts Directly to Existing Pickup	242
Integral Assembly   AL Encl., MAG Pickup and SCA-248	<sup>2</sup> 244
Module Only	248
Remote Assembly   NEMA 4 Encl, 115V AC and SCA-248	923
<sup>1</sup> RF Pickup Part Number: 9850012R0010	

<sup>2</sup> MAG Pickup Part Number: 900910-03

EXAMPLE PART NUMBER: SCA-245

## INTENTIONAL BLANK PAGE

## Control. Manage. Optimize.

Cox Instruments is a registered trademark of Badger Meter, Inc. Other trademarks appearing in this document are the property of their respective entities. Due to continuous research, product improvements and enhancements, Badger Meter reserves the right to change product or system specifications without notice, except to the extent an outstanding contractual obligation exists. © 2018 Badger Meter, Inc. All rights reserved.

#### www.badgermeter.com

 The Americas | Badger Meter | 4545 West Brown Deer Rd | PO Box 245036 | Milwaukee, WI 53224-9536 | 800-876-3837 | 414-355-0400

 México | Badger Meter de las Americas, S.A. de C.V. | Pedro Luis Ogazón N°32 | Esq. Angelina N°24 | Colonia Guadalupe Inn | CP 01050 | México, DF | México | +52-55-5662-0882

 Europe, Eastern Europe Branch Office (for Poland, Latvia, Lithuania, Estonia, Ukraine, Belarus) | Badger Meter Europe | U. Korfantego 6 | 44-193 Knurów | Poland | +48-32-236-8787

 Europe, Middle East and Africa | Badger Meter Europe | PO Box 341442 | Dubai Silicon Oasis, Head Quarter Building, Wing C, Office #C209 | Dubai / UAE | +971-4-371 2503

 Slovakia | Badger Meter Slovakia s.r.o. | Racianska 109/B | 831 02 Bratislava, Slovakia | +421-2-44 63 83 01

 Asia Pacific | Badger Meter | 80 Marine Parade Rd | 21-06 Parkway Parade | 51ngapore 449269 | +65-63464836

 China | Badger Meter | 7-1202 | 99 Hangzhong Road | Minhang District | Shanghai | China 201101 | +86-21-5763 5412

 Switzerland | Badger Meter Swiss AG | Mittelholzerstrasse 8 | 3006 Bern | Switzerland | +41-31-932 01 11